CORNING

Evolv[®] Solution with Pushlok[™] Technology



Pushlok[™] hardened connector technology is the key component enabling smaller terminals and drops for FTTx networks than ever before. Designed for use in nearly every access network environment, the terminal is small enough to be placed in existing handholes or pedestals where space is paramount, on building façades, or in aerial networks (pole- or strand-mount). Improved aesthetics improve end-user adoption for façade applications.

Features	Benefits
Reduced diameter	The small-form-factor of the connector (half the size of the OptiTap*) enables terminals up to 4x smaller, significantly reducing new infrastructure pathway costs or enabling reuse of existing infrastructure assets.
Dual compatibility	Eliminates SKU complexity with OptiTap and SC convertible accessories.
"Stick-and-click" mating	Field-friendly connector mating allows technicians to push, click, and connect without fear of over- or under-tightening traditional threaded ports in a fraction of the time.
Future-ready	Beyond traditional buried or aerial deployments, the terminals can be placed on street furniture, inside lamppost monopoles, on building façades, and more where traditional terminals wouldn't fit or be aesthetically appealing.
Durability	Tested to Telcordia GR-3120, which includes freeze/thaw, immersion, crush, humidity, and sealing tests, among others, to subject the connector to virtually any-and-all challenges it may face in a real-world deployment. It is also rated to IP68, defined by the IEC and used by the National Electrical Manufacturers Association (NEMA) to indicate its uninterrupted performance in high-pressure immersion environments.

Table of contents

Evolv [®] Terminals with Pushlok [™] Technology	3
Evolv Splitter Terminals	5
Evolv Stubbed Terminals	6
Evolv Stubbed Terminals for FlexNAP™ Systems	8
Evolv Optical Tap Terminals	10
Evolv BPEO Closure	15
Evolv BPEO ECAM Converter for Pushlok Technology on ROC™ Drop Cable	17
Evolv Accessories	19
Evolv Reflector	20
Evolv Drop Cable Assembly	21
ROC Drop Cable Assembly	22
Evolv Round ROC Drop Cable Assembly	24
Evolv 1- and 2-Fiber Small Cell Cable Assemblies	26
Evolv Universal Small Cell Cable Assembly	28
SST-Drop [™] Cable Assembly	31
Evolv Drop Accessories	33
Evolv Test Jumper	
Evolv Maintenance Extenders In-Line	34
Evolv Port Cleaner	
Evolv 1-Fiber Pushlok Connection Kit	35



Evolv® Terminals with Pushlok™ Technology



There are two styles of terminals designed to meet various space and density requirements: terminals with one row of adapter ports and terminals with two rows of adapter ports. For terminals with one row of adapter ports, the ports are aligned in a single row with the input stub on the left and 2-, 4-, 6-, 8-, or 12-distribution ports on the right. For terminals with two rows of ports, the input stub is on the front left of the terminal, and there are 6-, 8-, 12-, or 16-distribution ports. Each port's corresponding release button is actuated to remove the dust cap or drop. When installing drops, the keyed ports provide an audible and physical positive feedback minimizing technician variation and potential damage due to mishandling.

Features	Benefits	
Pushlok" cable assembly connector ports for customer drop terminations	Lowers installation cost and increase speed of connection.	
Standard and integrated splitter terminal options	Solution supports various architecture types.	
Durability	100 lb cable tensile strength.	
Available stubbed or preterminated with OptiTip* multifiber technology	Compatible with existing FlexNAP [™] system installations.	
Small-form-factor optimizes space in pedestals/handholes	Lower profile overall with drop entry ports on bottom.	
Ultrasonically welded housing	Eliminates water ingress potential and prevents unwanted entry in the field.	
Factory-terminated polished connectors	Eliminates loss associated with excess fusion splices.	

Standards	
Telcordia	Designed to Telcordia GR-771-CORE, Issue 1

Mechanical Specifications		
Terminal Type	Dimensions (L x W x H)	Weight
2-Distribution Port Terminal (one row of 4 ports, 2 filled)	15.4 x 8.4 x 3.0 cm (6.06 x 3.29 x 1.18 in)	0.195 kg (0.43 lb)
4-Distribution Port Terminal (one row of 4 ports)	15.4 x 8.4 x 3.0 cm (6.06 x 3.29 x 1.18 in)	0.195 kg (0.43 lb)
6-Distribution Port Terminal (one row of 8 ports, 2 filled)	15.4 x 13.4 x 3.0 cm (6.06 x 5.29 x 1.18 in)	0.390 kg (0.86 lb)
6-Distribution Port Terminal (two rows of 4 ports, 2 filled)	15.4 x 8.4 x 5.8 cm (6.06 x 3.29 x 2.30 in)	0.400 kg (0.88 lb)
8-Distribution Port Terminal (one row of 8 ports)	15.4 x 13.4 x 3.0 cm (6.06 x 5.29 x 1.18 in)	0.390 kg (0.86 lb)
8-Distribution Port Terminal (two rows of 4 ports)	15.4 x 8.4 x 5.8 cm (6.06 x 3.29 x 2.30 in)	0.400 kg (0.88 lb)
12-Distribution Port Terminal (one row of 12 ports)	15.4 x 18.5 x 3.0 cm (6.06 x 7.29 x 1.18 in)	0.475 kg (1.05 lb)
12-Distribution Port Terminal (two rows of 8 ports, 4 filled)	15.4 x 13.4 x 5.8 cm (6.06 x 5.29 x 2.30 in)	0.600 kg (1.32 lb)
16-Distribution Port Terminal (two rows of 8 ports)	15.4 x 13.4 x 5.8 cm (6.06 x 5.29 x 2.30 in)	0.600 kg (1.32 lb)

Optical Specifications				
Connector Type	Fiber Type	Insertion Loss, Maximum	Insertion Loss, Typical	Reflectance, Maximum
Pushlok [™] Connector	Single-mode (OS2)	0.50 dB	0.15 dB	-60 dB
OptiTip® Multifiber Connector	Single-mode (OS2)	0.50 dB	0.35 dB	-60 dB

Packaging		
Cable Stub Length	Dimensions (L x W x H)	Packaging Method
Cables ≤ 350 ft	152 x 762 x 762 mm (6 x 30 x 30 in)	Box
Cables ≥ 350 ft	846 x 178 x 846 mm (33 x 7 x 33 in)	Reel

Terminal Cable Stub Infor	mation
SST-Drop [™] Cable Stub	
Application	SST-Drop cable offers the ease of installation of standard ALTOS° cable in an easy-access, single-tube design. The toneable version allows for effortless detection of buried cable with a toning conductor that can be separated. The dielectric version eliminates any bonding and grounding requirements.
Cable Specification Reference Materials	1-12 F SST Toneable Cable: Family Spec Sheet 0336_NAFTA_AEN 12 F SST Dielectric Cable: Product Specification 012EB4-14701A20_NAFTA_AEN
MiniXtend® Cable Stub	
Application	MiniXtend cable with Binderless* FastAccess* Technology is an all-dielectric loose tube cable designed for microduct applications. The outer diameter of the 12-72 F cable is 5.4 mm (0.21 in).
Cable Specification Reference Materials	Family Spec Sheet 0136_NAFTA_AEN
Long-Span SST Cable Stub	
Application	Long-Span SST cable is ideal for rural, aerial environments where longer cable distances are required. The cable supports pole-to-pole span lengths ranging from 400 ft (NESC Heavy) to 500 ft (NESC Medium).

^{*}Corning's proprietary binderless FastAccess technology refers to the combination of a Corning FastAccess technology jacket with an innovative technology used to bind cable construction through the manufacturing process, eliminating the use of binder yarns and waterblocking tapes.

Evolv[®] Splitter Terminals with Pushlok[™] Technology



Evolv Splitter Terminal Ordering Information

Splitter Terminals	
Part Number	Product Description
DSH2F100D1NC000S0P	Evolv° Splitter Terminal with Pushlok™ Technology, 2 port, unstubbed, 1x2 splitter
DSH4F100D1NC000S0P	Evolv Splitter Terminal with Pushlok Technology, 4 port, unstubbed, 1x4 splitter
DSF8F100D1NC000S0P	Evolv Splitter Terminal with Pushlok Technology, 8 port, unstubbed, 1x8 splitter
DSF9F100D1NC000S0P	Evolv Splitter Terminal with Pushlok Technology, 8 port, unstubbed, 1x8 splitter, 2 rows of 4 ports
DSP6F100D1NC000S0P	Evolv Splitter Terminal with Pushlok Technology, 16 port, unstubbed, 1x16 splitter, 2 rows of 8 ports



- 1 Select number of Pushlok[™] single-fiber connector ports.
 - H2 = 2 ports F9 = 8 ports (2 rows of 4 ports) H4 = 4 ports P6 = 16 ports (2 rows of 8 ports) F8 = 8 ports
- 2 Defines connector type.


F1 = Single-fiber per port

- Defines port connector type.

 D1 = Single-fiber Pushlok SC APC
- 4 Defines tail connector type.

 NC = Not connectorized

Evolv[®] Stubbed Terminals with Pushlok[™] Technology



Stubbed Terminals — S	iee Additional Configurations on Page 7
Part Number	Product Description
DMA2F1TDD1NC010F0P	Evolv® Terminal with Pushlok™ Technology, 2 port, stubbed, SST toneable, 10 ft
DMA4F1FDD1NC050F0P	Evolv Terminal with Pushlok Technology, 4 port, stubbed, SST dielectric, 50 ft
DMA6F1TDD1NC100F0P	Evolv Terminal with Pushlok Technology, 6 port, stubbed, SST toneable, 100 ft
DMB3F1TDD1NC150F0P	Evolv Terminal with Pushlok Technology, 6 port, 2 rows of 4 ports (2 filled), stubbed, SST toneable, 150 ft
DMA8F1FDD1NC500F0P	Evolv Terminal with Pushlok Technology, 8 port, stubbed, SST dielectric, 500 ft
DMB4F1TDD1NC010F0P	Evolv Terminal with Pushlok Technology, 8 port, 2 rows of 4 ports, stubbed, SST toneable, 10 ft
DMATF1FDD1NC050F0P	Evolv Terminal with Pushlok Technology, 12 port, stubbed, SST dielectric, 50 ft
DMB6F1FDD1NC050F0P	Evolv Terminal with Pushlok Technology, 12 port, 2 rows of 8 ports (4 filled), stubbed, SST dielectric, 50 ft
DMB8F1FDD1NC100F0P	Evolv Terminal with Pushlok Technology, 16 port, 2 rows of 8 ports, stubbed, SST dielectric, 100 ft
DMA2F1MLD1NC010F0P	Evolv Terminal with Pushlok Technology, 2 port, stubbed, MiniXtend*, 10 ft
DMA4F1MLD1NC050F0P	Evolv Terminal with Pushlok Technology, 4 port, stubbed, MiniXtend, 50 ft
DMA6F1MLD1NC100F0P	Evolv Terminal with Pushlok Technology, 6 port, stubbed, MiniXtend, 100 ft
DMB3F1MLD1NC200F0P	Evolv Terminal with Pushlok Technology, 6 port, 2 rows of 4 ports (2 filled), stubbed, MiniXtend, 200 ft
DMA8F1MLD1NC500F0P	Evolv Terminal with Pushlok Technology, 8 port, stubbed, MiniXtend, 500 ft
DMB4F1MLD1NC010F0P	Evolv Terminal with Pushlok Technology, 8 port, 2 rows of 4 ports, stubbed, MiniXtend, 10 ft
DMATF1MLD1NC050F0P	Evolv Terminal with Pushlok Technology, 12 port, stubbed, MiniXtend, 50 ft
DMB6F1MLD1NC050F0P	Evolv Terminal with Pushlok Technology, 12 port, 2 rows of 8 ports (4 filled), stubbed, MiniXtend, 50 ft
DMB8F1MLD1NC100F0P	Evolv Terminal with Pushlok Technology, 16 port, 2 rows of 8 ports, stubbed, MiniXtend, 100 ft
DMA8F1LSD1NC250F0P	Evolv Terminal with Pushlok Technology, 8 port, stubbed, Long-Span SST, dielectric, 250 ft
DMATF1LSD1NC500F0P	Evolv Terminal with Pushlok Technology, 12 port, stubbed, Long-Span SST, dielectric, 500 ft

Evolv® Stubbed Terminal Ordering Information



Select number of Pushlok[™] single-fiber connector ports.

A2 = 2 ports
A4 = 4 ports
B4 = 8 ports (2 rows of 4 ports, 2 filled)
B4 = 8 ports (2 rows of 4 ports)
B6 = 12 ports (2 rows of 8 ports, 4 filled)
B8 = 16 ports (2 rows of 8 ports, 4 filled)
B8 = 16 ports (2 rows of 8 ports)*

**only available with MiniXtend* stub

2 Defines connector type.

F1 = Single-fiber per port

3 Select cable type.

FD = SST flat dielectric drop cable

TD = SST flat toneable drop cable

ML = MiniXtend° loose tube cable

LS = Long-span SST dielectric drop cable

4 Defines port connector type.

D1 = Single-fiber Pushlok SC APC

5 Defines tail connector type.

NC = Not connectorized

6 Select cable stub length.

10 ft increments up to 3,400 ft available. See Table A for lengths \geq 1,000 ft.

7 Select unit length.

F = Feet M = Meters

8 Select packaging.

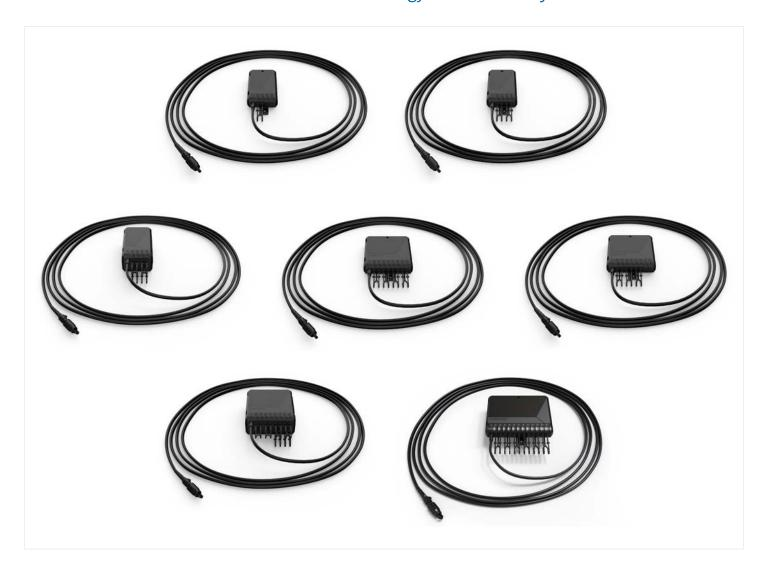
P = Standard spool — individual packaging

Z = Reverse spool — individual packaging

B = Bulk packaging

Table A: Alpha co	odes for lengths ≥ 1,	000 ft	
A00 = 1,000 B00 = 1,100 C00 = 1,200 D00 = 1,300 E00 = 1,400 F00 = 1,500 G00 = 1,600	H00 = 1,700 J00 = 1,800 K00 = 1,900 L00 = 2,000 M00 = 2,100 N00 = 2,200 P00 = 2,300	Q00 = 2,400 R00 = 2,500 S00 = 2,600 T00 = 2,700 U00 = 2,800 V00 = 2,900 W00 = 3,000	X00 = 3,100 Y00 = 3,200 Z00 = 3,300

Evolv[®] Stubbed Terminals with Pushlok[™] Technology for FlexNAP[™] Systems



Part Number	Product Description
DFA2F1FDD1M1050F0P	Evolv® Terminal with Pushlok™ Technology, 2 port, preconnectorized OptiTip® stub, SST dielectric, 50 ft
DFA4F1FDD1M1100F0P	Evolv Terminal with Pushlok Technology, 4 port, preconnectorized OptiTip stub, SST dielectric, 100 ft
DFA6F1FDD1M1100F0P	Evolv Terminal with Pushlok Technology, 6 port, preconnectorized OptiTip stub, SST dielectric, 100 ft
DFB3F1FDD1NC150F0P	Evolv Terminal with Pushlok Technology, 6 port, 2 rows of 4 ports (2 filled), preconnectorized OptiTip stub, SST dielectric, 150 ft
DFA8F1FDD1M1500F0P	Evolv Terminal with Pushlok Technology, 8 port, preconnectorized OptiTip stub, SST dielectric, 500 ft
DFB4F1FDD1M1050F0P	Evolv Terminal with Pushlok Technology, 8 port, 2 rows of 4 ports, preconnectorized OptiTip stub, SST dielectric, 50 ft
DFB6F1FDD1M1100F0P	Evolv Terminal with Pushlok Technology, 12 port, 2 rows of 8 ports (4 filled), preconnectorized OptiTip stub, SST dielectric, 100 ft
DFATF1FDD1M1150F0P	Evolv Terminal with Pushlok Technology, 12 port, preconnectorized OptiTip stub, SST dielectric, 150 ft

Evolv® Terminal, Stubbed for FlexNAP™ Systems Ordering Information

1 Select number of Pushlok[™] single-fiber connector ports.

A2 = 2 ports
A4 = 4 ports
B4 = 8 ports (2 rows of 4 ports, 2 filled)
B4 = 8 ports (2 rows of 4 ports)
B6 = 12 ports (2 rows of 8 ports, 4 filled)
A8 = 8 ports
AT = 12 ports

2 Defines connector type.

F1 = Single-fiber per port

3 Select cable type.

FD = SST flat dielectric drop cable TD = SST flat toneable drop cable

4 Defines port connector type.

D1 = Single-fiber Pushlok SC APC

5 Defines tail connector type.

M1 = OptiTip° connector

6 Select cable stub length.

10 ft increments up to 3,400 ft available. See Table A for lengths \geq 1,000 ft.

7 Select unit length.

F = FeetM = Meters

8 Select packaging.

P = Standard spool — individual packaging Z = Reverse spool — individual packaging

B = Bulk packaging

Table A: Alpha codes for lengths ≥ 1,000 ft			
A00 = 1,000 B00 = 1,100 C00 = 1,200 D00 = 1,300 E00 = 1,400 F00 = 1,500 G00 = 1,600	H00 = 1,700 J00 = 1,800 K00 = 1,900 L00 = 2,000 M00 = 2,100 N00 = 2,200 P00 = 2,300	Q00 = 2,400 R00 = 2,500 S00 = 2,600 T00 = 2,700 U00 = 2,800 V00 = 2,900 W00 = 3,000	X00 = 3,100 Y00 = 3,200 Z00 = 3,300



Evolv[®] Optical Tap Terminals with Pushlok[™] Technology



1x2 Optical Tap Terminal, 90/10 Power Split

1x4 Optical Tap Terminal, 90/10 Power Split

1x8 Optical Tap Terminal, 90/10 Power Split

Optical distributed taps, also known as uneven-split or asymmetric terminals, are most appropriate for short-length, dense environments, or rural FTTx applications where lean distribution runs are desired. Each run supports 32 or 64 subscriber ONTs with cascaded multiport terminals utilizing preconnectorized single-fiber assemblies in the distribution. The fully preconnectorized system reduces installation costs while increasing the speed of deployment.

This solution is comprised of an array of power-split ratios to customize each run for optimal signal reach. Tap splits of 90/10, 85/15, 80/20, 70/30, and 60/40 split ratios can be cascaded, or daisy-chained, to accommodate a wide variety of deployment scenarios.

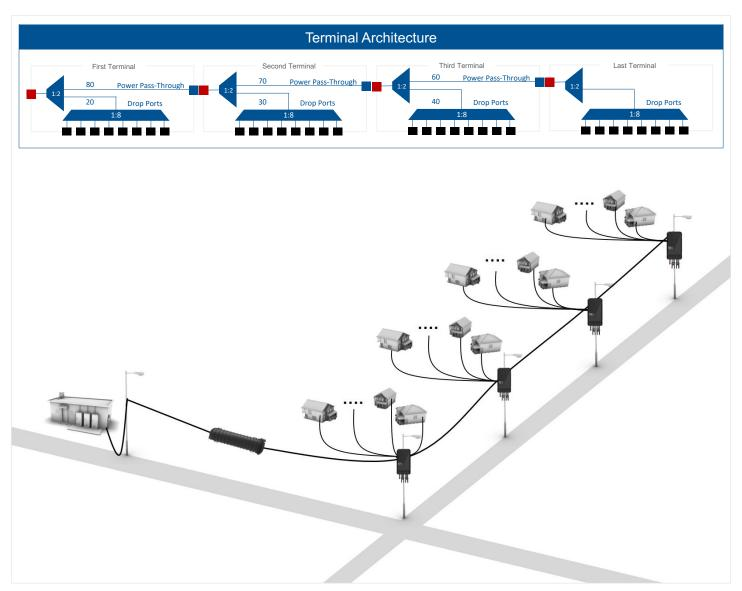
Each multiport terminal includes the uneven, asymmetric splitter, a standard 1x2, 1x4, or 1x8 splitter to support customer connections, as well as a pass-through port feeding subsequent terminals in the run in a single form factor. The number of terminals in an individual run and the variation of multiport terminals used is dependent upon the distances between terminals and subscribers to maintain an acceptable link-loss budget. By limiting the number of terminal options and utilizing preconnectorized Pushlok[®] drop cables, FTTx designs and material inventories can be simplified.

Features	Benefits
Pushlok Connector Ports for Drop Termination	Lower installation cost and increased speed of interconnection.
Stubless Multiport Terminal System	Reduces distribution cable fiber count; allows full plug-and-play distribution deployment, without requiring splicing.
Full Preconnectorized Single-Fiber Architecture	A cost-effective solution that diverts a portion of power to support a typical run of 32 to 64 ONTs.
Factory-Installed and Tested Connectors	Connector design provides stability, reliability, and durability.
Supports Various Power Split Ratios	Solutions available to accommodate numerous combinations of power split ratio designs.
Rapid Repair/Restoration	Damaged single-fiber preconnectorized drops can be repaired quickly with low-skill technicians to restore subscriber services.
Dual-Ended ROC [™] Drop Cable Assembly	ROC drop assemblies terminated with Pushlok connectors on both ends provide quick and efficient connectivity between terminals.

Evolv® Optical Tap Terminals with Pushlok™ Technology

The optical distributed tap architecture leverages a cascaded network of uneven-split, or asymmetric split, multiport terminals to ensure sufficient signal reaches subscribers along the route. As the first terminal is closest to the signal source (OLT), a lower amount of signal is needed to feed the subscribers served from the 1x2, 1x4, or 1x8 splitter.

In many cases, the first multiport terminal will utilize a 90/10 power split where the 10% feeds the subscriber ports and the 90% passes on to feed subsequent terminals downstream. Subsequent terminals in the chain either maintain a similar uneven-split ratio or a higher ratio of local power depending upon the distances between terminals and the total link budget. In higher density environments with short distances between terminals, operators may serve more than the standard 32 or 64 subscribers. However, in low-density rural runs spanning long distances, operators may serve fewer subscribers per route as this is heavily dependent upon the link budget.



Optical Tap Network Architecture Example Illustration (8-Port Evolv Terminals Shown)

Evolv[®] Optical Tap Terminals with Pushlok[™] Technology

Mechanical Specifications	
Application	Aerial, duct, direct-buried
Dimensions (L x W x H)	2-Port Evolv* Terminal: 15.4 x 8.4 x 3.0 cm (6.06 x 3.29 x 1.18 in) 4-Port Evolv Terminal: 15.4 x 13.4 x 3.0 cm (6.06 x 5.29 x 1.18 in) 8-Port Evolv Terminal: 15.4 x 8.4 x 5.8 cm (6.06 x 3.29 x 2.30 in)
Weight	2-Port Evolv Terminal: 0.195 kg (0.43 lb) 4-Port Evolv Terminal: 0.390 kg (0.86 lb) 8-Port Evolv Terminal: 0.400 kg (0.88 lb)
Packaging	Individual packaging
Termination	Pushlok [™] connector assemblies
Axial Pull, Plug to Adapter	50 lbs
Axial Pull, Plug to Cable	100 lbs in axial pull with load applied to the dust cap
Cold Mate/Demate	-20°C mechanical testing

2-Port Evolv Terminal Optical Specifications			
Splitter Type	Insertion Loss, Max	Insertion Loss, Typical	Reflectance, Typical
Pass-Through Port (90)	1.20 dB	1.00 dB	-55 dB
Drop Port (10)	15.40 dB	14.50 dB	-55 dB
Pass-Through Port (85)	1.50 dB	1.20 dB	-55 dB
Drop Port (15)	13.20 dB	12.60 dB	-55 dB
Pass-Through Port (80)	1.80 dB	1.40 dB	-55 dB
Drop Port (20)	11.80 dB	11.20 dB	-55 dB
Pass-Through Port (70)	2.40 dB	2.00 dB	-55 dB
Drop Port (30)	10.00 dB	9.40 dB	-55 dB
Pass-Through Port (60)	3.10 dB	2.80 dB	-55 dB
Drop Port (40)	8.70 dB	8.00 dB	-55 dB

4-Port Evolv Terminal Optical Specifications			
Splitter Type	Insertion Loss, Max	Insertion Loss, Typical	Reflectance, Typical
Pass-Through Port (90)	1.20 dB	1.00 dB	-55 dB
Drop Port (10)	19.30 dB	17.20 dB	-55 dB
Pass-Through Port (85)	1.50 dB	1.20 dB	-55 dB
Drop Port (15)	17.00 dB	15.50 dB	-55 dB
Pass-Through Port (80)	1.80 dB	1.40 dB	-55 dB
Drop Port (20)	16.00 dB	14.50 dB	-55 dB
Pass-Through Port (70)	2.40 dB	2.00 dB	-55 dB
Drop Port (30)	13.60 dB	12.20 dB	-55 dB
Pass-Through Port (60)	3.10 dB	2.80 dB	-55 dB
Drop Port (40)	12.30 dB	11.00 dB	-55 dB

Evolv[®] Optical Tap Terminals with Pushlok[™] Technology

8-Port Multiport Optical Specifications			
Splitter Type	Insertion Loss, Max	Insertion Loss, Typical	Reflectance, Typical
Pass-Through Port (90)	1.20 dB	1.00 dB	-55 dB
Drop Port (10)	21.74 dB	20.42 dB	-55 dB
Pass-Through Port	1.50 dB	1.20 dB	-55 dB
Drop Port (15)	20.98 dB	18.60 dB	-55 dB
Pass-Through Port (80)	1.80 dB	1.40 dB	-55 dB
Drop Port (20)	18.45 dB	17.50 dB	-55 dB
Pass-Through Port (70)	2.40 dB	2.00 dB	-55 dB
Drop Port (30)	16.71 dB	15.40 dB	-55 dB
Pass-Through Port (60)	3.10 dB	2.80 dB	-55 dB
Drop Port (40)	15.52 dB	14.20 dB	-55 dB

Environmental Characteristics	
Characteristics Temperature Rating	-40°C to 85°C (-40°F to 185°F)
RoHS	Free of hazardous substances according to RoHS 2011/65/EU

Standards	
Telcordia	Designed to Telcordia GR-771-CORE, Issue 1

Product Design	
Red Connector Port	Input Connector Port
Blue Connector Port	Cascade/Next Hop Connector Port



Optical Tap Evolv® Terminal Family (8-Port Evolv Terminals Shown)

Evolv® Optical Tap Terminal Ordering Information

Evolv° Terminals, Optical Tap		
DT		0 0 N C 0 0 0 S 0
1	2	3

1 Defines number of terminal ports.

A4X2 = 4-port terminal,

2 subscribers A8X4 = 8-port terminal

A8X4 = 8-port terminal, 4 subscribers

B4X8 = 8-port terminal,

8 subscribers

2 Defines connector type.

2 Subscriber Port Terminals

15 = 90/10 Power Split

13 = 85/15 Power Split

11 = 80/20 Power Split

09 = 70/30 Power Split

08 = 60/40 Power Split

04 = 00/00 Power Split

4 Subscriber Port Terminals

17 = 90/10 Power Split

16 = 85/15 Power Split

15 = 80/20 Power Split

12 = 70/30 Power Split 11 = 60/40 Power Split

07 = 00/00 Power Split

8 Subscriber Port Terminals

20 = 90/10 Power Split

18 = 85/15 Power Split

17 = 80/20 Power Split

15 = 70/30 Power Split

14 = 60/40 Power Split

10 = 00/00 Power Split

3 Select packaging.

P = Standard spool — individual packaging

B = Bulk packaging

Part Number Examples		
Part Number	Product Description	Units per Delivery
DTA4X21500NC000S0P	Optical Tap Evolv Terminal, 90/10 power distribution, 2 port, stubless	1
DTA8X41700NC000S0P	Optical Tap Evolv Terminal, 90/10 power distribution, 4 port, stubless	1
DTB4X82000NC000S0P	Optical Tap Evolv Terminal, 90/10 power distribution, 8 port, stubless	1



Evolv® BPEO Closure with Pushlok™ Technology



Pushlok connectors are the key component enabling smaller terminals for FTTx networks. The Evolv BPEO Closure with Pushlok technology is ideally suited for applications where re-enterable splice enclosures with mid-span feeder capability are needed. This closure is equipped with pre-installed adapters that convert the existing hexagonal ports in BPEO closures size 0, 1, and 1.5 to Pushlok-compatible ports. Subscriber drop ports on the base contain a standard SC APC bulkhead just inside the closure. The connector mating and closure sealing is secured with a converter applied to the standard Pushlok connector on a ROC Drop cable assembly.

With Pushlok technology, the drop cables can be connected without the need to open the closure. For initial installation, the double-entry port allows for an uncut feeder cable to be prepped outside of the closure and subsequently routed cleanly inside.

Evolv BPEO closures are available in three terminal body sizes (0, 1 and 1.5). Size 0 (S0) is available configured with 4 or 8 ports pre-equipped with SC APC couplings and pigtails, while size 1 (S1) and 1.5 (S1.5) accommodate 8 and 12 ports, respectively. These ports are ready for a direct and simple push/pull connection with a Pushlok drop cable prepared with the converter kit.

Features	Benefits
Kit to convert Pushlok™ drop cable	Agility to integrate Evolv* BPEO closure with Pushlok technology into an existing network of Evolv Terminals by standardizing on one drop configuration.
Mechanical assembly of components	Convert standard ROC [™] drop cables with Pushlok to mate to BPEO Pushlok ports easily without needing special tools.
O-ring sealing of closure port	Pushlok drop kit adapter ensures water tightness is maintained as subscriber drops are connected.
Storage area for uncut buffer tubes from feeder cable	Enable express cable of mid-span applications.
Adapted to micro cables and standard loose tube cables	Enable use of MiniXtend®, ALTOS®, ADSS cables.
External cable feeder sealing	Cable prep outside the closure.

Evolv BPEO Closure with Pushlok Technology		
Part Number	Product Description	
B0-04P-D00-02A-PG04	4 Port, Size 0, 2 splice trays, 4 SC APC adapters	
B0-08P-D00-02A-PG08	8 Port, Size 0, 2 splice trays, 8 SC APC adapters	
B1-08P-D00-02A-PG08	8 Port, Size 1, 2 splice trays, 8 SC APC adapters	
BH-12P-D00-03A-PG12	8 Port, Size 0, 2 splice trays, 8 SC APC adapters	



Evolv[®] BPEO ECAM Converter for Pushlok[™] Technology on ROC[™] Drop Cable



Features	Benefits	
One standardized drop configuration	Ability to integrate the Evolv* BPEO closure with Pushlok* technology into an existing network of Evolv Terminals.	
Mechanical assembly of components	Convert standard ROC" drop cables with Pushlok to mate to BPEO Pushlok ports easily without needing special tools.	
O-ring sealing of closure port	Pushlok drop kit adapter ensures water tightness is maintained as subscriber drops are connected.	

General Specifications	
Application	Aerial/Manhole
Cable type	ROC dielectric
Brand	Evolv
Standards according to RoHS 2011/65/EU	Free of hazardous substances according to RoHS 2011/65/EU

Environmental Conditions	
Temperature Range, Operation	-40°C to 65°C

Design	
Colored trays	No
Working environment	Aerial/manhole
Housing material	Plastic Resin

Design Connector	
Color	Black


Design Adapter	
Housing Color	Black
Adapter Type	Evolv° Pushlok™
Shuttered adapter	Yes

Evolv [®] BPEO ECAM Converter for Pushlok [®] Technology on ROC [®] Drop Cable		
Part Number	Product Description	
KT-PL-ECAM-CONV	Evolv ECAM Converter for Pushlok connector on ROC™ Drop Cable.	

Evolv® Terminal Accessories



Evolv° Terminal Brackets		
Part Number	Product Description	
EHC-BKT-Wall	Evolv° Wall- and Pole-Mount Terminal Bracket, compatible with 8-, 12-, and 16-port terminals (2 rows of ports)	
EHC-BKT-HH	Evolv Handhole-Mount Terminal Bracket, compatible with all Evolv terminals (2, 4, 6, 8, 12 and 16 port)	
EHC-BKT-Strand	Evolv Strand-Mount Terminal Bracket, compatible with all Evolv terminals (2, 4, 6, 8, 12 and 16 port)	



Evolv Terminal Covers	
Part Number	Product Description
EHC-CVR-A4-GRAY	Evolv 2- and 4-Port Terminal Cover
EHC-CVR-A8-GRAY	Evolv 6- and 8-Port Terminal Cover
EHC-CVR-B4-GRAY	Evolv 6- and 8-Port Terminal Cover, 2 rows of 4 ports
EHC-CVR-B8-GRAY	Evolv 12- and 16-Port Terminal Cover, 2 rows of 8 ports
EHC-CVR-AT-GRAY	Evolv 12-Port Terminal Cover, 1 row of 12 ports

Evolv[®] Terminal Accessories (continued)





Evolv® Reflector with Pushlok® Technology		
Part Number	Product Description	
07-058064-002	The Evolv Reflector with Pushlok Technology was designed to create a demarcation point in the network through a reflective event on OTDR equipment. This event allows users to validate connectivity to that point within the network. The reflector consumes a fiber connection port within an Evolv terminal in order to measure connectivity.	

Passive Optical Networks have always presented an inherent challenge for OTDR-based testing, and the industry has responded with the introduction of intelligent and automated solutions for continuous monitoring and event-based diagnostics. These advanced systems invariably rely on reflective devices installed at strategic points in the network, which the test equipment uses for trace characterization. One of the many advantages of hardened connectorized solutions is that the terminal's position is ideal for locating these reflective devices.

The Evolv Reflector with Pushlok Technology is a stubbed connector containing an optical filter that provides a highly reflective signature at 1,650 nm on which the latest intelligent OTDR solutions depend. This stand-alone pluggable device fits into any Evolv terminal port to enable remote monitoring of the terminal, which provides the test equipment with the information it needs for terminal identification. In many applications, each terminal has a reflector in one port when it is initially installed and like any connector, the reflector can be easily removed from the port.

All Evolv connectors, including the reflector, can be used on any OptiTap° port using the Evolv Reflector with OptiTap converter.

Features	Benefits
Pushlok™ and OptiTap® connector technology	Industry standard for new and existing FTTx installations
Reflector with OptiTap converter	One component for both connector formats
Pluggable device	Easy removal for optical characterization
1,650 nm reflective wavelength	Compatible with intelligent OTDR systems

Ordering Information

Part Number	Description	Minimum Order Quantity (MOQ)	Ordering Quantity
07-058064-002	Evolv Reflector with Pushlok Technology	25 pieces	Multiples of 25 pcs only



Evolv[™] Drops with Pushlok[™] Technology







1 F ROC Drop, Pushlok to SC APC



1 F ROC Drop, Pushlok to Pigtail



1 F Round ROC Drop, Pushlok to Pigtail

Pushlok[™] hardened connector technology is the key component enabling smaller terminals and drops for FTTx networks than ever before. Designed for use in nearly every access network environment, the terminal is small enough to be placed in existing handholes or pedestals where space is paramount, on building façades, or in aerial networks (pole- or strandmount). Improved aesthetics improve end-user adoption for façade applications.

To supplement the new Evolv® Terminal portfolio, the Evolv Drop assemblies will also feature Pushlok technology. The Evolv Drop portfolio includes 1 F ROC™ Drop cables, 1 F Round ROC Drop cables, 2 F SST-Drop™ cables, and 4 F SST-Drop cables. SC APC converters, OptiTap® converters, test jumpers, and maintenance extenders are available accessories that support the drop portfolio.

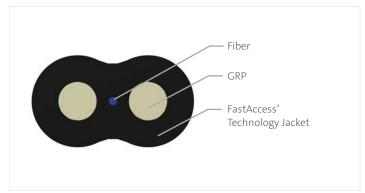
Features	Benefits
Hardened connector technology	Reduced-diameter Pushlok connector.
Flexible connector offerings	Dual-ended or pigtailed versions to accommodate any ONT interface. Hybrid assemblies with hardened connector (terminal) to SC APC (ONT). 1F & 2F small-cell variants with Pushlok connectors to LC or Uniboot connectors.
Versatile installation environments	Cable variants for aerial (dielectric), direct-buried (toneable), duct, and MDU applications.
Dual compatibility	OptiTap and SC APC converters enable users to convert Pushlok connectors into OptiTap and SC APC form factors.



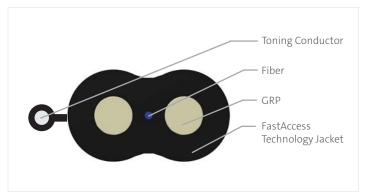
ROC™ Drop Cable Assembly

Outdoor, flat cable design, dielectric or toneable

Dielectric



Toneable



As an industry leader in optical connectivity products, Corning designs and manufactures the ROC^{**} drop cable assembly with factory-terminated, environmentally sealed and hardened connectors to reduce the cost and time of drop cable deployment. Corning hardened connectors provide superior durability and reliability in the drop segment of the network. This assembly also offers significant improvements in cable management.

By featuring the ROC drop cable design, issues of slack storage capacity are virtually eliminated. The ROC drop cable minimum bend radius is half the size of legacy drop cable. The outer dimensions of the cable have been reduced by more than 50%. ROC drop cables are more flexible, allowing for easier routing at the ONT. Installers will see a reduction in truck storage space requirements with this new design.

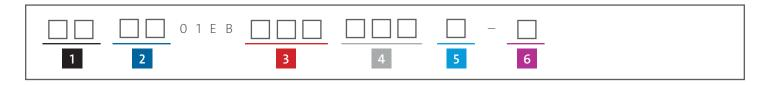
Benefits
OptiTap® connector, industry standard for existing FTTx networks, or reduced-diameter Pushlok® connector.
Smaller profile and bend radius. Flexibility allows for increased slack-storage capacity in existing optical network terminals (ONTs), pedestals, and handholes.
Designed for rapid connection to external flush-mounted bulkhead adapters on terminals or closures.
Dual-ended or pigtailed versions to accommodate any ONT interface. Hybrid assemblies with hardened connector (terminal) to SC APC (ONT) are available with both OptiTap and Pushlok variants. Small cell variants with Pushlok connectors to LC or Uniboot connectors.
Aerial: dielectric, self-supporting at 40 lbs installation tension at 150 ft (NESC Heavy), 255 ft (NESC Medium) or 330 ft (NESC Light). Direct-buried: toneable for easy locating. Duct: integral pulling eye/connector cap designed for 100 lb maximum pulling tension; OptiTap connector is suitable for 1.25-in conduit; Pushlok connector is suitable for 13-mm inner diameter

Standards	
Design and Test Criteria	GR-3120

Pushlok [™] Connector Specifications	
Insertion Loss, typical	0.15 dB
Reflectance, typical	≤ -0.65 dB
Outer diameter dimensions	12.0 mm (with dust cap)

Cable Specifications		
Axial Pull, plug-to-adapter coupling strength	50.0 lb	
Axial Pull, plug-to-cable through the dust cap	100.0 lb	
Cold mate/demate	-40°C mechanical testing	

Ordering Information



- 1 Select end one connector.
 - 00 = No Connector
 - D1 = Pushlok™ Connector
- 2 Select input.
 - D1 = Pushlok Connector
 - 44 = SC APC Connector, simplex
- 3 Select cable type.
 - 49R = ROC[™] 900 μm dielectric cable with FastAccess[®] technology
 - 19R = ROC 900 μm toneable cable with FastAccess technology
 - PFR = ROC dielectric cable, heat-shrink furcation, 2.9 mm leg on simplex connector end with pulling grip
 - PTR = ROC toneable cable, heat-shrink furcation, 2.9 mm leg on simplex connector end with pulling grip
 - 4R3 = ROC dielectric cable, heat-shrink furcation leg on simplex connector end
 - 1R3 = ROC toneable cable, heat-shrink furcation leg on simplex connector end

Select cable assembly length (three-digit length) for lengths under 999 ft. See Table A for lengths ≥ 1,000 ft.

Lengths

Minimum: 2 m/6 ft

Meters lengths

2-, 3-, 5-, then 5-m increments up to 600 m

Foot lengths

6-, 10-, then 10- or 25-ft increments up to 2,000 ft

Note: Contact customer care for extended length offerings.

5 Select cable assembly unit of length.

F = Feet

M = Meters

6 Defines packaging.

*Orders arrive in bulk packaging unless specified. To order individual packaging, please add '-P' to end of part number.

Bulk packaging

Multiple units coiled in a box up to 1,500 ft/455 m. Greater than 1,501 ft/460 m ships on a reel.

Individual packaging

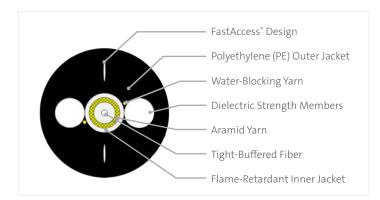
Individual units coiled in a box up to 500 ft/150 m. Greater than 500 ft/155 m ships on a reel.

Table A: Alpha c	odes for lengths ≥	1,000 ft	
A00 = 1,000 B00 = 1,100	C00 = 1,200 D00 = 1,300 E00 = 1,400	F00 = 1,500 G00 = 1,600 H00 = 1,700	J00 = 1,800 K00 = 1,900 L00 = 2,000



Evolv® Round ROC™ Drop Cable Assemblies with Pushlok™ Technology

Indoor/Outdoor, round cable design, dielectric





Drop cables are designed for rugged outdoor environments while compact drop cables are designed for challenging indoor bend environments. The Evolv® Round ROC™ drop cable design is gel-free, fully water-blocked, and UV resistant. Designed to meet industry standard requirements for indoor and outdoor drop cables, the product eliminates the need for termination to transition from the outdoor environment to an indoor ONT. This dielectric version eliminates any bonding and grounding requirements and is suitable for aerial, direct-buried, and duct installation.

Features	Benefits
Pushlok [™] Technology	Leading technology for FTTx installations
FastAccess Technology	Saves time and reduces complexity
Jettable	Can be used for pull or jet installs
Dielectric	Eliminates bonding and grounding requirements
Round cable with GRP strength members	Optimizes performance in ducts; cable design avoids kinking in duct bends
Bend-insensitive single-mode fiber	Enables installers to route the subunit around tight corners down to 5 mm (0.2 in) radius inside the home
Crush resistance	Fiber protection and signal integrity
Indoor subunit in a rugged outdoor cable	Eliminates the need for termination transition in indoor ONT and allows ease of installation in space-constrained areas

Standards	
Design and Test Criteria	Telcordia GR-3120, GR-20
RoHS	Free of hazardous substances according to RoHS 2011/65/EU
NESC Heavy	150 ft

Pushlok Connector Specifications	
Insertion Loss, typical	0.15 dB
Reflectance, typical	≤ -0.65 dB
Outer diameter dimensions	12.0 mm (with dust cap)

Cable Specifications		
Axial Pull, plug-to-adapter coupling strength	50.0 lb	
Axial Pull, plug-to-cable, through the dust cap	100.0 lb	
Cold mate/demate	-40°C mechanical testing	

General Specifications	
Fiber type	Single-mode
Fiber Category	Corning® ClearCurve® ZBL
Environment	Indoor/Outdoor
Application	FTTx: Duct, Jetting, General Purpose Horizontal, Vertical Riser, Aerial
Cable Type	ROC" Dielectric Drop
Connector Assembly Type	Pigtail to Pushlok*
Assembly Insertion Loss	0.15 dB

Ordering Information



1 Select end one connector.

00 = No Connector D1 = Pushlok™ Connector

2 Select input.

D1 = Pushlok Connector

44 = SC APC Connector, simplex

3 Select cable assembly length (three-digit length) for lengths under 999 ft. See Table A for lengths ≥ 1,000 ft.

Lengths

Minimum: 2 m/6 ft

Meters lengths

2-, 3-, 5-, then 5-m increments up to 600 m

Foot lengths

6-, 10-, then 10- or 25-ft increments up to 2,000 ft

Note: Contact customer care for extended length offerings.

Select cable assembly unit of length.

F = Feet

M = Meters

5 Defines packaging.

*Orders arrive in bulk packaging unless specified. To order individual packaging, please add '-P' to end of part number.

Bulk packaging

Multiple units coiled in a box up to 1,500 ft/455 m. Greater than 1,501 ft/460 m ships on a reel.

Individual packaging

Individual units coiled in a box up to 500 ft/150 m. Greater than 500 ft/155 m ships on a reel.

Table A: A	Inha cod	les for lei	ngths > '	1.000 ft



Evolv[®] 1- and 2-Fiber Small Cell Cable Assemblies

Outdoor, Indoor/Outdoor, ROC™ or SST cable offerings, dielectric



1 F ROC™ Drop, Pushlok™ to LC



1 F SST-Drop™, Pushlok to Uniboot



2 F SST-Drop, Outdoor, Pushlok to LC Duplex



2 F SST-Drop, Outdoor, Pushlok to Uniboot

Corning's 1 F small cell assemblies are available with Pushlok[™] to LC simplex on the ROC[™] Drop cable and LC Uniboot on the SST-Drop[™]. The 2 F small cell assemblies are available as Pushlok to LC Duplex or LC Uniboot.

Features	Benefits
Pushlok Technology	Reduced-diameter connector, leading technology for FTTx installations
Reduced optimized cable cross-section	Smaller profile and bend radius, flexibility allows for increased slack storage capacity in existing optical network terminals (ONTs), pedestals, and handholes
Robust design	Designed for rapid connection to external flush-mounted bulkhead adapters on terminals or closures
Flexible Connector Offerings	1 F small cell variants with a Pushlok connector to LC or Uniboot. 2 F small cell variants with Pushlok to LC Duplex or LC Uniboot.
Versatile installation environments	Dielectric variants available

Connector Specifications	
Connector Types	Pushlok, LC Simplex, LC Duplex, LC Uniboot
Insertion loss, typical	0.15 dB
Reflectance	≤ -65 dB

Small Cell Drop Cable Assembly Specifications		
Assembly types	ROC [™] and SST-Drop [™] Small Cell Assemblies	
Assembly Insertion Loss	0.4 dB	
Connector Assembly Type	Pushlok LC Simplex	

Standards	
RoHS	Free of hazardous substances according to RoHS 2011/65/EU

1-Fiber and 2-Fiber Small Cell Cable Ordering Information

D 1				-
1	2	3	4	5

1 Defines end one connector.

D1 = Single-Fiber Pushlok[™] Connector

2 Select input.

0201JB49R = 1 F LC Connector, simplex, on ROC™ Drop cable 7801JB4FD = 1 F LC Uniboot connector, simplex, on SST-Drop cable 0402JB4FD = 2 F LC Connector, duplex, on SST-Drop cable 7802JB4FD = 2 F LC Uniboot connector, SST-Drop cable

3 Select cable assembly length (three-digit length) for lengths under 999 ft. See Table A for lengths ≥ 1,000 ft.

Lengths

Minimum: 2 m / 6 ft Maximum: 600 m / 2,000 ft 4 Select cable assembly unit of length.

F = Feet M = Meters

5 Defines packaging.*

*Orders arrive in bulk packaging unless specified. To order individual packaging, please add '-P' to end of part number.

Bulk packaging

Multiple units coiled in a box up to 1,500 ft/455 m. Greater than 1,501 ft/460 m ships on a reel.

Individual packaging

Individual units coiled in a box up to 500 ft/150 m. Greater than 500 ft/155 m ships on a reel.

Table A: Alpha codes for lengths ≥ 1,000 ft



Evolv[®] Universal Small Cell Cable Assembly

Outdoor, dielectric, round cable design





Evolv[®] Universal Small Cell Assembly

Assembly offers single- or dual-fiber connectors

A new offering in Corning's suite of products, the Evolv[®] Universal Small Cell Cable Assembly provides the simplicity needed for your FTTx network deployment. It works on different 5G small cell radios and delivers the necessary radio connector on a round jumper equipped with our easy plug-in Pushlok[™] Technology.

The cable offers a single-fiber or dual-fiber assembly based on small-form-factor pluggable (SFP) and fiber-count allocation standards. Compatible with Corning's Evolv terminals, the assembly's terminal end allows for single or dual Pushlok connectors for continuity to your fiber platform.

The assembly's radio connector end has dual functionalities for all radios with external and internal connector mounting options. Its first feature enables all field-installable connectors for radios with an externally mounted connector port that accepts a diameter of 4.6 mm within the compression equipment. The second feature allows for internal mounting within the radio housing, providing a single- or dual-fiber 5.5 in/140 mm flexible leg(s) for routing to the SFP.

With its unique ability to serve internally and externally mounted ports with field-installable connectors, this assembly allows for a single drop to service various types of radios from multiple manufacturers.

Features	Benefits
Universal Design	Specifically designed to work on different 5G radios from multiple manufacturers; weatherproof connector.
Round Cabling	Smoother installation with bend-insensitive fiber for tight applications
SKU Reduction	SKUs for small cell deployments can be reduced by more than 50% when compared to existing market jumpers for different radio vendors.
Cost Reduction	Cost per install will remain constant or decrease, as this one drop can feed multiple radio types and weatherproof connectors, resolving secondary trips for 'proper drop'
Cable Design	Avoids kinking

Standards	
RoHS	Free of hazardous substances according to RoHS 2011/65/EU

General Specifications	
Fiber Type	LBL Fiber
Environment	Outdoor
Application	FTTx
Cable Type	4.6 mm Multifiber Round Cable
Connector Assembly Type	Pushlok"-Pigtail

Multifiber Round Cable Specifications	
Environment	Outdoor
Fiber Count	4
Buffer Tube Diameter	1.7 mm
Minimum Bend Radius, Operation	46 mm

Pushlok [™] Connector Specifications	
Insertion Loss, typical	0.15 dB
Reflectance	≤ -65 dB
Outer diameter dimensions	12.0 mm (with dust cap)

LC Connector Specifications	
Insertion loss, typical	0.15 dB
Reflectance	≤ -65 dB
Boot color	Blue

Universal Small Cell Cable Assembly Ordering Information



1 Defines connector 1.

D1 = Pushlok[™] Connector

2 Select connector 2.

02 = LC Simplex 04 = LC Duplex

3 Select input

O1JBDT3 = 1 F, LBL, Universal Drop, round cable, dielectric
O1JBPT3 = 1 F, LBL, Universal Drop, round cable, dielectric,
with Pulling Grip

O2JB4D9 = 2 F, LBL, Universal Drop, round cable, dielectric
O2JBP4D = 2 F, LBL, Universal Drop, round cable, dielectric,
with Pulling Grip

Select cable assembly length (three-digit length) for lengths under 999 ft. See Table A for lengths ≥ 1,000 ft.

Lengths

Minimum: 2 m / 6 ft Maximum: 600 m / 2,000 ft 5 Select cable assembly unit of length.

F = Feet M = Meters

6 Defines packaging.*

*Orders arrive in bulk packaging unless specified. To order individual packaging, please add '-P' to end of part number.

Bulk packaging

Multiple units coiled in a box up to 1,500 ft/455 m. Greater than 1,501 ft/460 m ships on a reel.

Individual packaging

Individual units coiled in a box up to 500 ft/150 m. Greater than 500 ft/155 m ships on a reel.

Table A: Alpha codes for lengths ≥ 1,000 ft

 A00 = 1,000
 C00 = 1,200
 F00 = 1,500
 J00 = 1,800

 B00 = 1,100
 D00 = 1,300
 G00 = 1,600
 K00 = 1,900

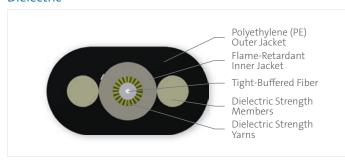
 E00 = 1,400
 H00 = 1,700
 L00 = 2,000



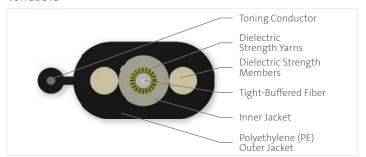
SST-Drop[™] Cable Assembly

Standard Outdoor or Indoor/Outdoor, flat cable design, dielectric or toneable

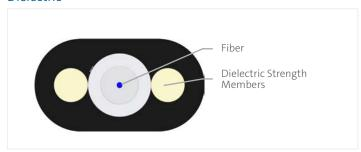
SST-Drop Indoor/Outdoor Cable Dielectric



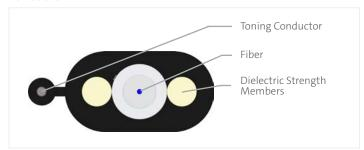
Toneable



SST-Drop Outdoor Cable Dielectric



Toneable



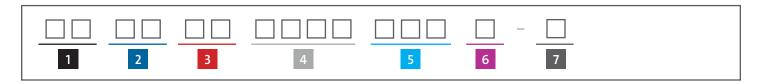
As an industry leader in optical connectivity products, Corning designs and manufactures the SST-Drop[®] cable assembly with factory-terminated, environmentally sealed and hardened connectors to reduce the cost and the time of drop cable deployment in optical access networks. The Pushlok[®] drop cable assembly is specifically designed to significantly reduce required drop cable installation.

Features	Benefits	
Hardened connector technology	Reduced-diameter Pushlok connector.	
Indoor/outdoor drop has flame-retardant inner jacket	Indoor/Outdoor SST-Drop can be leveraged for indoor & outdoor applications.	
Flexible connector offerings	2 and 4 multifiber drops including pigtail and in-line variants. 2 F small-cell variants with Pushlok hardened connectors to LC or Uniboot connectors.	
Versatile installation environments	Aerial: dielectric, self-supporting at 40 lbs installation tension at 150 ft (NESC Heavy), 255 ft (NESC Medium) or 330 ft (NESC Light).	
	Direct-buried: toneable for easy locating.	

Standards	
Design and Test Criteria	GR-3120

Pushlok [™] Connector Specifications	
Insertion Loss, typical	0.15 dB
Reflectance, typical	≤ -0.65 dB
Outer diameter dimensions	12.0 mm (with dust cap)

2 and 4-Fiber SST Cable Assemblies with Pushlok™ Technology Ordering Information



1 Select end one connector.

00 = No Connector D1 = Pushlok™ Connector

2 Select input.

44 = SC APC connector

48 = In-line OptiTap® (SCA) connector

D1 = Pushlok connector

3 Select fiber count.

02 = 2 fibers 04 = 4 fibers

4 Select cable type.

JB4FD = SST-Drop", dielectric, LBL fiber JBP4F=SST-Drop, dielectric, LBL fiber, with pulling grip

5 Select cable assembly length (three-digit length) for lengths under 999 ft. See Table A for lengths ≥ 1,000 ft.

Lengths

Minimum: 2 m/6 ft

Meters lengths

2-, 3-, 5-, then 5-m increments up to 600 m

Foot lengths

6-, 10-, then 10- or 25-ft increments up to 2,000 ft

Note: Contact customer care for extended length offerings.

6 Select cable assembly unit of length.

F = Feet

M = Meters

7 Defines packaging.*

*Orders arrive in bulk packaging unless specified. To order individual packaging, please add '-P' to end of part number.

Bulk packaging

Multiple units coiled in a box up to 1,500 ft/455 m. Greater than 1,501 ft/460 m ships on a reel.

Individual packaging

Individual units coiled in a box up to 500 ft/150 m. Greater than 500 ft/155 m ships on a reel.

Table A: Alpha codes for lengths ≥ 1,000 ft			
A00 = 1,000 B00 = 1,100	C00 = 1,200 D00 = 1,300 E00 = 1,400	F00 = 1,500 G00 = 1,600 H00 = 1,700	J00 = 1,800 K00 = 1,900 L00 = 2,000

2 F Cable Assembly with Pushlok Technology



4 F Cable Assembly with Pushlok Technology



Evolv[®] Drop Accessories



Pushlok [®] Drop Cable Assembly Accessory Information	
Evolv* SC Converter with Pushlok* Technology	
Part Number	KT-PL-SHROUD-SC
Description	SC APC shroud for converting Pushlok drop connectors to an SC form factor
Minimum Order Quantity (MOQ)	10



Pushlok Drop Cable Assembly Accessory Information		
Evolv OptiTap* Converter with Pushlok Technology		
Part Number	KT-PL-OPT-CONV	
Description	OptiTap housing for converting Pushlok drop connectors to an OptiTap form factor	
Minimum Order Quantity (MOQ)	10	

Evolv[®] Test Jumpers with Pushlok[™] Technology



Accessory Information	
SC APC Test Jumper	
Part Number	D14401E31AJ003M
Description	Evolv® Test Jumper with Pushlok™ Technology, 1 F Pushlok to SC APC simplex, 3 m
SC APC Test Jumper	
Part Number	D15801E31AJ003M
Description	Evolv Test Jumper with Pushlok Technology, 1 F Pushlok to SC UPC simplex, 3 m

Evolv Maintenance Extenders In-Line with Pushlok Technology







7-ft part number: D14801EB49R007F-P.

Accessory Information		
Evolv Maintenance Extender In-Line		
Part Number – 1-ft extender	D14801EB49R001F-P, available in both individual and bulk packaging	
Part Number – 7-ft extender	D14801EB49R007F-P, available in both individual and bulk packaging	
Description	Evolv Maintenance Extenders In-Line with Pushlok Technology, 1 F Pushlok to 1 F in-line, dielectric, 1-ft and 7-ft options, individual packaging. For customers who are replacing existing multiport terminals in the field with Evolv Terminals with Pushlok Technology, maintenance extenders can be used to convert existing OptiTap* drops to Pushlok drops. The in-line will connect to the installed OptiTap drop, and the Pushlok connector will plug into the new Evolv terminal port.	

Evolv[®] Port Cleaner with Pushlok[™] Technology



Accessory Information	
Evolv° Port Cleaner with Pushlok¨ Technology	
Part Number	CLEANER-PUSHLOK
Description	The Evolv Port Cleaner with Pushlok Technology is compatible with both Pushlok and OptiTap connectors and Evolv terminals and multiports. Single-fiber port cleaner accessories are proven effective for removing the following from connector end faces: skin oil, hand lotion, Arizona road dust, pre- and post-mate graphite, salt, isopropyl alcohol residue, and distilled water residue. These cleaners are easy to use and offer over 525 cleanings.
Standards	Free of hazardous substances according to RoHs 2011/65/EU

Evolv® 1-Fiber Pushlok™ Connection Kit





Accessory Information	
Evolv* 1 F Pushlok* Connection Kit	
Part Number	OSLC-Pushlok-Adapter
Description	The 1F to 1F Pushlok Adapter contains an OSLC mini-splice repair closure, 2 SC APC converters (KT-PL-SHROUD-SC), and 1 SC APC to SC APC adapter. This allows users to connect 2 Pushlok drop cable 1F assemblies together. This may be used in instances where a drop cable assembly is too short to reach a final destination and needs to be extended.

